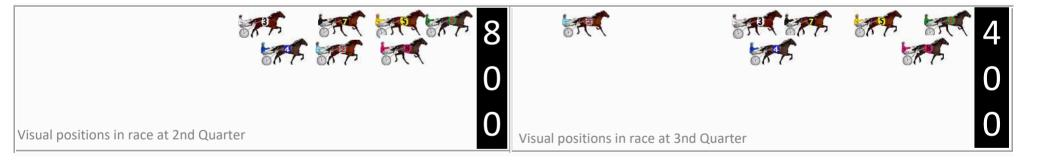
## Gross Time: 2:42.00 First Qtr: 33.40s Second Qtr: 32.40s Third Qtr: 30.00s Fourth Qtr: 28.90s MileRate: 2:07.10 LeadTime: 37.30s DATA TABLE: 800 / 400 Posi's are position from leader and (how wide the horse was at that position) NoHorse Plc Mar 800 Posi 400 Posi Time 3rd Qtr 4th Qt **Finish Position and metres gained TI SENTO** First Arrow shows distance gain/loss from 2nd Qtr to 3rd Qtr, 6 0.0m (0) 0.0m (0) 2:42.00 30.00s 28.90s 1 0.0m 0.0 Second Arrow shows distance gain/loss from 3rd Qtr to Finish Blue arrow indicates best gain in these quarters. ROCKY MAGUIRE 8 2 3.6m (1) 1.8m (1) 2:42.03 29.87s 28.80s 0.4m TAYLORS BOY FRED 5 3 4.3m 4.0m (0) 5.6m (0) 2:42.33 30.12s 28.81s SAVE ME 3 4 4.4m 15.0m (0) 15.4m (0) 2:42.33 30.01s 28.11s 7 DO IT MY WAY 5 8.6m (0) 11.2m (0) 2:42.55 30.19s 28.62s 7.3m SEMINOLE JUNIOR 6 9.1m 13.2m (1) 14.0m (1) 2:42.69 30.05s 28.55s CRUNCH THE -7.9 2 7 8.8m (1) 29.0m (0) 2:44.80 31.49s 29.47s 36.9m NUMBERS






Collie Race 1 Distance 2050m



RISE Digital, Harness Racing Australia nor the provider accepts any responsibility for the completeness or accuracy of any of the information contained herein, and makes no representations about its suitability for any particular purpose. Users should make their own judgements about those matters and/or seek independent advice. You assume all risks associated with use of data provided on this page

Gross Time: 2:36.30			te: 2:02.7		eadTime:			rst Qtr: 31.10s	Second Qtr:	31.30s	Third Qtr: 30.80s	Fourth Qtr: 29.00s		
				now wide the h										
NoHorse	Plc	Mar 8	800 Posi	400 Posi	Time	3rd Qtr	4th Qt	Finish Position and metres gained						
2 HURRICANEHOPE	1	0.0m	0.0m (0)	0.0m (0)	2:36.30	30.80s	29.00s		distance gain/loss ws distance gain/lo					
3 RIPPER VIEW	2	20.9m	8.6m (1)	7.8m (2)	2:37.89	30.77s	29.94s	Blue arrow indicates best gain in these datters. +0.8 -13.1 -13.1 -17.2						
4 IM BOSS	3	22.6m	4.2m (1)	5.4m (1)	2:38.02	30.93s	30.24s							
6 OURFIRSTIMPRESSIO	4	25.3m	8.8m (0)	9.6m (1)	2:38.23	30.89s	30.13s	-0.8 -15.7						
5 TEMPT THE STARS	5	25.5m	13.0m (0)	14.4m (0)	2:38.24	30.93s	29.80s	-	<b>1.4</b>	11.1				
8 SONIC SEELSTER	6	29.9m	17.2m (1)	12.4m (2)	2:38.58	30.48s	30.26s		+4.8 -17.5					
7 ALLWOODS CHEVRON	7	32.0m	13.0m (1)	15.2m (1)	2:38.74	31.00s	30.21s	R	-2.2 -16.8					
1 SATAN PRINCESS	8	33.4m	4.6m (0)	9.6m (0)	2:38.84	31.22s	30.72s		-5.0 -23.8					






Collie Race 2 Distance 2050m



RISE Digital, Harness Racing Australia nor the provider accepts any responsibility for the completeness or accuracy of any of the information contained herein, and makes no representations about its suitability for any particular purpose. Users should make their own judgements about those matters and/or seek independent advice. You assume all risks associated with use of data provided on this page

## Gross Time: 2:37.50 First Qtr: 32.90s Second Qtr: 32.30s Third Qtr: 29.90s Fourth Qtr: 30.20s MileRate: 2:03.60 LeadTime: 32.20s DATA TABLE: 800 / 400 Posi's are position from leader and (how wide the horse was at that position) NoHorse Plc Mar 800 Posi 400 Posi Time 3rd Qtr 4th Qt **Finish Position and metres gained** ALTAIR STAR First Arrow shows distance gain/loss from 2nd Qtr to 3rd Qtr. g 2:37.50 29.84s 30.09s 1 2.2m (2) 1.4m (2) 0.0m +1.4 Second Arrow shows distance gain/loss from 3rd Qtr to Finish Blue arrow indicates best gain in these quarters. HEAVENLY BLISS 2 0.0m (0) 0.0m (0) 2:37.67 29.90s 30.36s 2.1m STATE MY CASE 8 3 3.9m 13.0m (0) 10.0m (2) 2:37.81 29.68s 29.74s IMMACHULATE 6 4 5.9m 4.4m (0) 4.6m (0) 2:37.97 29.91s 30.30s FOLLOW THE 4 5 30.00s 30.67s 8.2m 0.6m (1) 2.0m (1) 2:38.15 MILKYWAY 7 BATAVIA STORM 6 9.6m 8.8m (0) 9.0m (0) 2:38.26 29.91s 30.25s SWEET SUZI 2 7 2:38.70 30.06s 30.79s 15.2m 5.2m (1) 7.4m (1) OUR MUSICAL 3 8 17.8m 10.0m (1) 13.4m (0) 2:38.91 30.15s 30.53s MOTION

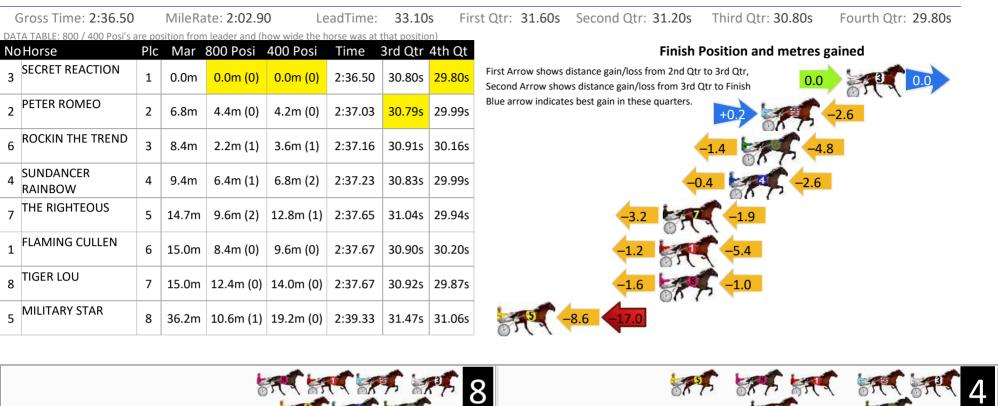





Collie Race 3 Distance 2050m



RISE Digital, Harness Racing Australia nor the provider accepts any responsibility for the completeness or accuracy of any of the information contained herein, and makes no representations about its suitability for any particular purpose. Users should make their own judgements about those matters and/or seek independent advice. You assume all risks associated with use of data provided on this page








Collie Race 4 Distance 2050m



RISE Digital, Harness Racing Australia nor the provider accepts any responsibility for the completeness or accuracy of any of the information contained herein, and makes no representations about its suitability for any particular purpose. Users should make their own judgements about those matters and/or seek independent advice. You assume all risks associated with use of data provided on this page

## Gross Time: 2:41.20 First Qtr: 32.20s Second Qtr: 32.70s Third Qtr: 30.60s Fourth Qtr: 31.10s MileRate: 2:06.60 LeadTime: 34.60s DATA TABLE: 800 / 400 Posi's are position from leader and (how wide the horse was at that position) NoHorse Plc Mar 800 Posi 400 Posi Time 3rd Qtr 4th Qt **Finish Position and metres gained** CHALKY WHITE First Arrow shows distance gain/loss from 2nd Qtr to 3rd Qtr. З 2:41.20 30.37s 30.53s 1 10.4m (1) 7.4m (2) 0.0m Second Arrow shows distance gain/loss from 3rd Qtr to Finish Blue arrow indicates best gain in these quarters. VEEFORVICTORY 2 2.2m 0.0m (0) 0.0m (0) 2:41.38 30.60s 31.27s 0.0 MY GRAND ANGUS 7 2 2.2m 1.4m (1) 0.4m (1) 2:41.38 30.52s 31.24s THE THIRSTY VET 2 4 6.6m 8.6m (0) 4.4m (0) 2:41.74 30.28s 31.27s FUNKY MUSIC 6 5 30.40s 31.76s 10.6m 4.6m (0) 2.0m (2) 2:42.06 LOVE DEVINE 8 6 14.2m 13.0m (2) 9.2m (0) 2:42.35 30.31s 31.49s GALEOCERDO 4 7 11.8m (2) 2:43.14 31.01s 32.03s 23.8m 6.4m (1) CUVIER





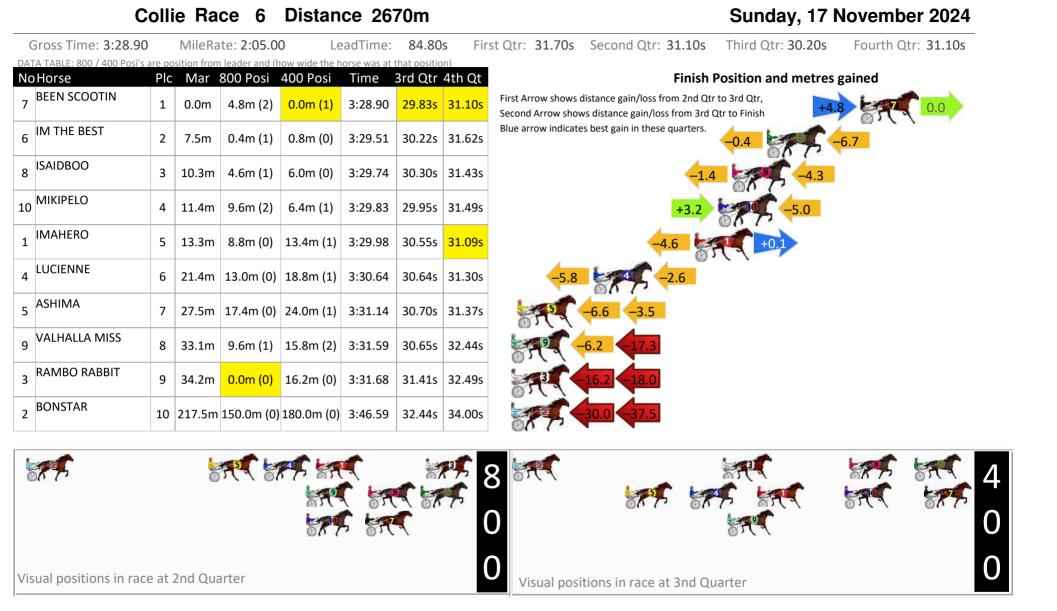


RISE Digital, Harness Racing Australia nor the provider accepts any responsibility for the completeness or accuracy of any of the information contained herein, and makes no representations about its suitability for any particular purpose. Users should make their own judgements about those matters and/or seek independent advice. You assume all risks associated with use of data provided on this page

# Sunday, 17 November 2024



Collie Race 5 Distance 2050m

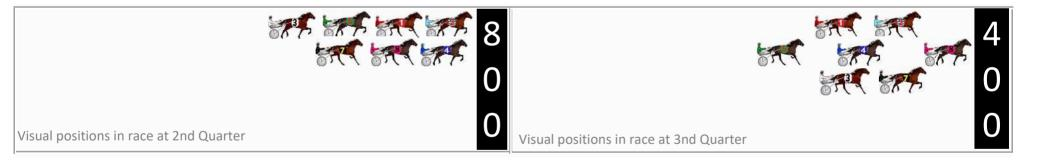






RISE Digital, Harness Racing Australia nor the provider accepts any responsibility for the completeness or accuracy of any of the information contained herein, and makes no representations about its suitability for any particular purpose. Users should make their own judgements about those matters and/or seek independent advice. You assume all risks associated with use of data provided on this page

### Gross Time: 2:39.90 First Qtr: 31.40s Second Qtr: 32.50s Third Qtr: 32.30s Fourth Qtr: 30.30s MileRate: 2:05.50 LeadTime: 33.40s DATA TABLE: 800 / 400 Posi's are position from leader and (how wide the horse was at that position) NoHorse Plc Mar 800 Posi 400 Posi Time 3rd Qtr 4th Qt **Finish Position and metres gained** ALTA HURRAH First Arrow shows distance gain/loss from 2nd Qtr to 3rd Qtr, 8 0.0m (1) 2:39.90 31.96s 30.30s 1 4.4m (1) 0.0m 0.0 Second Arrow shows distance gain/loss from 3rd Qtr to Finish Blue arrow indicates best gain in these quarters. THE BATMOBILE 2 8.8m (1) 3.6m (2) 2:40.31 31.90s 30.42s 5.2m ELLIEGOZOOM 3 3 6.2m 12.6m (0) 8.4m (2) 2:40.39 31.97s 30.13s JUST A HAPPY MAN л 4 22.1m 0.4m (1) 7.0m (1) 2:41.65 32.85s 31.44s 6.6 SOUNDS LIKE FUN 2 5 32.67s 32.06s 27.3m 0.0m (0) 4.0m (0) 2:42.07 **READY TO ATTACK** 6 6 27.9m 8.2m (0) 13.4m (1) 2:42.11 32.74s 31.39s HOKULANI 7 8.8m (0) 28.0m 4.0m (0) 2:42.12 32.72s 31.75s



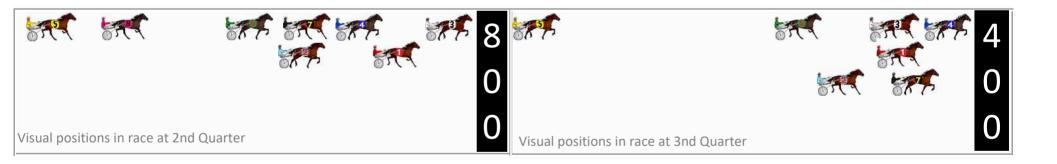


Collie Race 7 Distance 2050m



RISE Digital, Harness Racing Australia nor the provider accepts any responsibility for the completeness or accuracy of any of the information contained herein, and makes no representations about its suitability for any particular purpose. Users should make their own judgements about those matters and/or seek independent advice. You assume all risks associated with use of data provided on this page

# Collie Race 8 Distance 2050m Sunday, 17 November 2024 Gross Time: 2:42.00 First Qtr: 31.90s Second Qtr: 32.10s Third Qtr: 30.80s Fourth Qtr: 33.40s MileRate: 2:07.20 LeadTime: 33.80s DATA TABLE: 800 / 400 Posi's are position from leader and (how wide the horse was at that position) NoHorse Plc Mar 800 Posi 400 Posi Time 3rd Qtr 4th Qt **Finish Position and metres gained** LUCY VICTORIA First Arrow shows distance gain/loss from 2nd Qtr to 3rd Qtr, 2 0.0m 11.8m (1) 8.6m (2) 2:42.00 30.57s 32.69s 1 Second Arrow shows distance gain/loss from 3rd Qtr to Finish Blue arrow indicates best gain in these quarters. STAR OF THE GALAXY 2 5.6m 16.0m (0) 12.0m (0) 2:42.49 30.50s 32.87s ALREDDY FLYIN 1 3 21.7m 4.2m (1) 3.8m (1) 2:43.89 30.71s 34.89s HOLD YOUR FIRE Δ 4 32.5m 7.2m (0) 0.0m (0) 2:44.83 30.12s 36.10s BOUNCE BACK 7 29.99s 36.17s 5 36.0m 11.4m (0) 2.6m (2) 2:45.13 BUDDY DAISY JONES З 6 54.3m 0.0m (0) 4.4m (0) 2:46.73 30.99s 37.54s SHOAL BAY 8 7 71.3m 26.0m (0) 35.0m (0) 2:48.21 31.40s 36.41s SMOOTH 5 8 172.2m 45.0m (0) 75.0m (0) 2:56.99 32.88s 41.47s





TRANSACTION



RISE Digital, Harness Racing Australia nor the provider accepts any responsibility for the completeness or accuracy of any of the information contained herein, and makes no representations about its suitability for any particular purpose. Users should make their own judgements about those matters and/or seek independent advice. You assume all risks associated with use of data provided on this page