Pinjarra Race 1 Distance 2185m

Monday, 18 November 2024

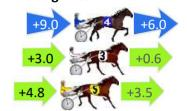
Gross Time: 2:43.40 MileRate: 2:00.40 LeadTime: 42.10s First Qtr: 30.50s Second Qtr: 28.70s Third Qtr: 30.70s Fourth Qtr: 31.40s

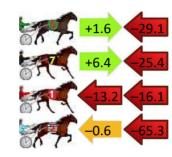
DATA TABLE: 800 / 400 Posi's are position from leader and (how wide the horse was at that position)

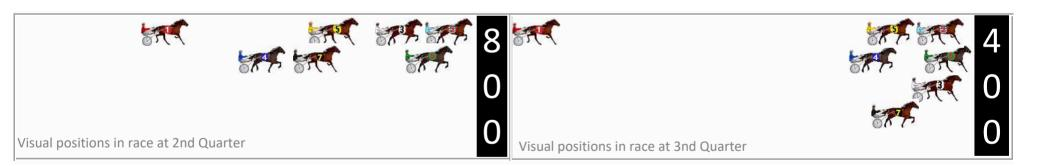
	Horse	Plc	Mar	800 Posi	400 Posi	Time	3rd Qtr	
4	SELLUNE	1	0.0m	15.0m (1)	6.0m (1)	2:43.40	30.01s	30.93s
3	SUNNYS LITTLE ROSE	2	0.4m	4.0m (0)	1.0m (2)	2:43.43	30.47s	31.35s
5	ELISH STAR	3	1.1m	9.4m (0)	4.6m (0)	2:43.49	30.33s	31.13s
6	HEZA WHIZARD	4	29.1m	1.6m (1)	0.0m (1)	2:45.79	30.55s	33.67s
7	MRIYA DREAM	5	29.6m	10.6m (1)	4.2m (3)	2:45.83	30.18s	33.38s
1	THE BEAT	6	52.1m	22.8m (0)	36.0m (0)	2:47.68	31.70s	32.66s
2	CYCLONE KADABRAMELIA	7	65.9m	0.0m (0)	0.6m (0)	2:48.81	30.69s	36.50s

Finish Position and metres gained

First Arrow shows distance gain/loss from 2nd Qtr to 3rd Qtr, Second Arrow shows distance gain/loss from 3rd Qtr to Finish Blue arrow indicates best gain in these quarters.












Pinjarra Race 2 Distance 1684m


Monday, 18 November 2024

Gross Time: 2:00.80 MileRate: 1:55.50 LeadTime: 5.40s First Qtr: 29.10s Second Qtr: 28.60s Third Qtr: 28.90s Fourth Qtr: 28.80s

DATA TABLE: 800 / 400 Posi's are position from leader and (how wide the horse was at that position)

No	A TABLE: 800 / 400 Posi's a Horse	Plc	Mar	800 Posi	400 Posi		3rd Qtr	
1	CHARIVARI	1	0.0m	0.0m (0)	0.0m (0)	2:00.80	28.90s	28.80s
2	SHES ALL GO	2	5.9m	6.4m (0)	5.6m (0)	2:01.25	28.84s	28.82s
5	PRINCE OF TRIBECA	3	6.2m	15.6m (1)	14.4m (2)	2:01.27	28.81s	28.21s
7	JUST BETTY	4	8.6m	15.4m (0)	14.6m (0)	2:01.45	28.84s	28.37s
4	CHARLI BROWN	5	14.3m	11.4m (1)	10.4m (2)	2:01.88	28.83s	29.08s
8	ARISE LAZARUS	6	15.9m	10.4m (0)	10.0m (0)	2:02.00	28.87s	29.22s
11	AGENT ANDY	7	22.0m	19.4m (0)	17.4m (1)	2:02.46	28.76s	29.13s
9	DOUGS LEGACY	8	39.3m	24.6m (1)	24.6m (1)	2:03.77	28.90s	29.85s
6	CASSINI BELLE	9	43.1m	30.4m (0)	30.4m (0)	2:04.06	28.90s	29.71s
3	STAY SOBER	10	43.6m	20.4m (1)	20.2m (2)	2:04.10	28.89s	30.48s
10	BUT JOE	11	73.8m	7.4m (1)	11.6m (1)	2:06.38	29.21s	33.25s









RISE Digital, Harness Racing Australia nor the provider accepts any responsibility for the completeness or accuracy of any of the information contained herein, and makes no representations about its suitability for any particular purpose. Users should make their own judgements about those matters and/or seek independent advice. You assume all risks associated with use of data provided on this page

Pinjarra Race 3 Distance 1684m

Monday, 18 November 2024


Gross Time: 2:06.20 MileRate: 2:00.60 LeadTime: 5.50s First Qtr: 30.40s Second Qtr: 31.50s Third Qtr: 29.00s Fourth Qtr: 29.80s

DATA TABLE: 800 / 400 Posi's are position from leader and (how wide the horse was at that position)

	Horse	Plc			400 Posi		3rd Qtr	
8	FLY EAGLEROSE	1	0.0m	4.2m (0)	4.2m (0)	2:06.20	29.00s	29.49s
9	INTERNAL WAVES	2	0.4m	6.8m (1)	5.4m (1)	2:06.23	28.90s	29.43s
7	IDEALINCIDER	3	1.3m	12.8m (0)	13.0m (0)	2:06.30	29.03s	28.93s
1	SONGSTER	4	1.3m	0.0m (0)	0.0m (0)	2:06.30	29.00s	29.90s
5	CARA DIANA	5	3.1m	10.8m (1)	9.2m (1)	2:06.44	28.89s	29.35s
4	THINGS CHANGE	6	8.9m	14.6m (1)	13.0m (1)	2:06.89	28.89s	29.50s
3	DELIGHTABLE	7	9.5m	8.2m (0)	8.8m (0)	2:06.94	29.04s	29.85s
2	BLIND EDITION	8	15.5m	2.8m (1)	1.4m (1)	2:07.41	28.88s	30.84s
6	IM TOILER	9	30.5m	19.6m (0)	26.0m (0)	2:08.58	29.46s	30.13s

First Arrow shows distance gain/loss from 2nd Qtr to 3rd Qtr, Second Arrow shows distance gain/loss from 3rd Qtr to Finish Blue arrow indicates best gain in these quarters. +1.4 +1.6 +1.6 +4.1 -0.6 3 -0.7

Finish Position and metres gained







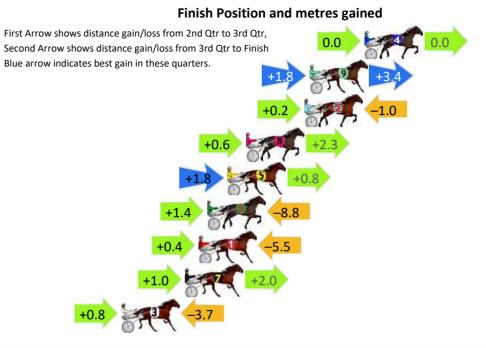
Pinjarra Race 4 Distance 1684m

Monday, 18 November 2024

Gross Time: 2:03.20 MileRate: 1:57.80 LeadTime: 5.90s First Qtr: 29.20s Second Qtr: 30.60s Third Qtr: 29.70s Fourth Qtr: 27.80s

DATA TABLE: 800 / 400 Posi's are position from leader and (how wide the horse was at that position)

No	Horse	Plc	Mar	800 Posi	400 Posi	Time	3rd Qtr	4th Qt
4	LENORA JANE	1	0.0m	0.0m (0)	0.0m (0)	2:03.20	29.70s	27.80s
9	ICY COLD	2	4.4m	9.6m (1)	7.8m (1)	2:03.52	29.56s	27.57s
2	TORREVEAN PINKY	3	4.8m	4.0m (0)	3.8m (0)	2:03.55	29.69s	27.87s
8	ROCK ROSIE ROCK	4	9.5m	12.4m (0)	11.8m (0)	2:03.89	29.65s	27.64s
5	DISPATCHER	5	11.0m	13.6m (1)	11.8m (1)	2:04.00	29.57s	27.74s
6	MISS STEFANI	6	12.6m	5.2m (1)	3.8m (1)	2:04.12	29.62s	28.41s
1	INTERNAL AFFAIRS	7	13.3m	8.2m (0)	7.8m (0)	2:04.17	29.68s	28.18s
7	EE JAY WHY	8	14.4m	17.4m (1)	16.4m (1)	2:04.25	29.62s	27.66s
3	EBEE AVIATOR	9	19.5m	16.6m (0)	15.8m (0)	2:04.63	29.65s	28.06s





Visual positions in race at 2nd Quarter





Visual positions in race at 3nd Quarter

Pinjarra Race 5 Distance 1177m

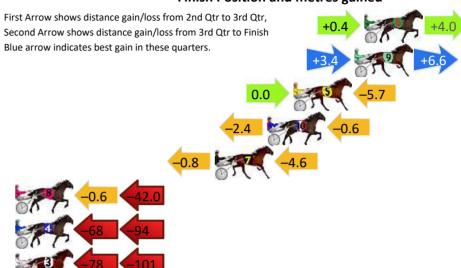
Monday, 18 November 2024

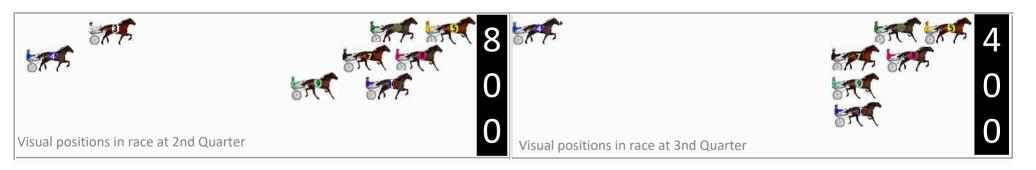
Gross Time: 1:23.30 MileRate: 1:53.90 LeadTime: 26.20s First Qtr: Second Qtr: Third Qtr: 28.00s Fourth Qtr: 29.10s

DATA TABLE: 800 / 400 Posi's are position from leader and (how wide the horse was at that position)

Ne	A TABLE: 800 / 400 Post's a	Dle	Mar	200 Posi	100 Doci		inat positio	
IVC	Horse	Plc	Mar	800 Posi	400 Posi	Time	3rd Qtr	4th Qt
6	HUGHEY	1	0.0m	4.4m (0)	4.0m (0)	1:23.30	27.98s	28.81s
9	ROCKIN LE MONDE	2	0.8m	10.8m (2)	7.4m (2)	1:23.36	27.77s	28.62s
5	DEL BOCAVISTA BAY	3	5.7m	0.0m (0)	0.0m (0)	1:23.74	27.99s	29.51s
10	YOURDOINAMAZINS WEETY	4	7.8m	4.8m (2)	7.2m (3)	1:23.90	28.17s	29.14s
7	STRAYLYA	5	12.0m	6.6m (1)	7.4m (1)	1:24.22	28.05s	29.43s
8	ERA	6	45.0m	2.4m (1)	3.0m (1)	1:26.74	27.99s	32.14s
4	SPINNER OF YARNS	7	193.5m	32.0m (1)	100.0m (0)	1:38.07	32.70s	35.86s
3	FIVE STAR KEVIN	8	205.4m	27.0m (0)	105.0m (0)	1:38.98	33.40s	36.36s

Finish Position and metres gained










Pinjarra Race 6 Distance 2185m

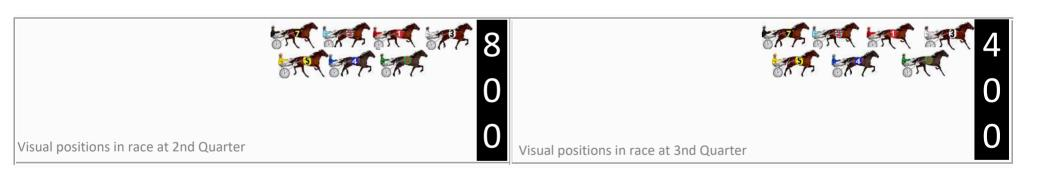
Monday, 18 November 2024

Gross Time: 2:37.60 MileRate: 1:56.10 LeadTime: 42.90s First Qtr: 30.00s Second Qtr: 29.50s Third Qtr: 28.40s Fourth Qtr: 26.80s

DATA TABLE: 800 / 400 Posi's are position from leader and (how wide the horse was at that position)

No	Horse	Plc	Mar	800 Posi	400 Posi	Time	3rd Qtr	4th Qt
3	WAVERIDER	1	0.0m	0.0m (0)	0.0m (0)	2:37.60	28.40s	26.80s
6	INSTA GATOR	2	2.5m	3.6m (1)	1.8m (1)	2:37.78	28.28s	26.85s
7	MIKIS BEACH	3	4.7m	12.4m (0)	13.0m (0)	2:37.93	28.42s	26.25s
1	HI SUGA RUSH	4	6.1m	4.2m (0)	4.6m (0)	2:38.03	28.43s	26.90s
4	VANDERBILT	5	7.3m	7.8m (1)	7.4m (1)	2:38.12	28.37s	26.79s
2	FOLLOW ROCKNROLL	6	8.1m	8.2m (0)	9.0m (0)	2:38.17	28.45s	26.74s
5	TRIGWELL ROAD	7	18.4m	11.8m (1)	12.2m (1)	2:38.90	28.44s	27.21s









Pinjarra Race 7 Distance 1177m

Monday, 18 November 2024

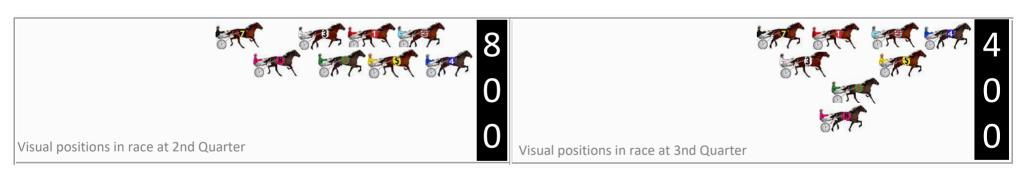
Gross Time: 1:22.90 MileRate: 1:53.30 LeadTime: 26.30s First Qtr: Second Qtr: Third Qtr: 28.60s Fourth Qtr: 28.00s

DATA TABLE: 800 / 400 Posi's are position from leader and (how wide the horse was at that position)

	Horse	Plc		800 Posi	400 Posi		3rd Qtr	
6	SOHO SKYFALL	1	0.0m	8.6m (1)	7.4m (2)	1:22.90	28.51s	27.48s
4	OUR VINNIE	2	0.4m	0.0m (1)	0.0m (0)	1:22.93	28.60s	28.03s
5	ARTFUL MAJOR	3	1.9m	4.6m (1)	3.6m (1)	1:23.04	28.53s	27.88s
2	MINOR CATASTROPHE	4	3.6m	2.2m (0)	4.2m (0)	1:23.16	28.74s	27.96s
1	IM DRINKINDOUBLES	5	7.4m	6.2m (0)	9.0m (0)	1:23.44	28.80s	27.89s
3	CLASSNSMART	6	8.5m	10.2m (0)	11.6m (1)	1:23.53	28.70s	27.78s
7	SPRING LINE	7	9.2m	16.8m (0)	13.4m (0)	1:23.58	28.36s	27.71s
8	WORLD SECRET	8	9.3m	13.8m (1)	8.4m (3)	1:23.58	28.22s	28.06s

Finish Position and metres gained









Pinjarra Race 8 Distance 2116m

Monday, 18 November 2024

Gross Time: 2:35.90 MileRate: 1:58.00 LeadTime: 40.40s First Qtr: 30.50s Second Qtr: 29.00s Third Qtr: 28.00s Fourth Qtr: 28.00s

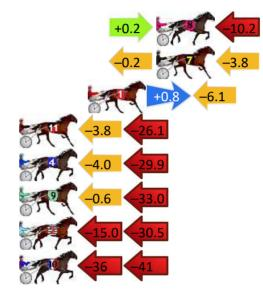
DATA TABLE: 800 / 400 Posi's are position from leader and (how wide the horse was at that position)


No	Horse	Plc	Mar	800 Posi	400 Posi	Time	3rd Qtr	4th Qt
6	CALIENTE	1	0.0m	4.0m (0)	4.0m (0)	2:35.90	28.00s	27.72s
3	CHILLI PUNTER	2	3.4m	0.0m (0)	0.0m (0)	2:36.15	28.00s	28.24s
8	CHEDDAR IS BETTER	3	17.0m	7.0m (1)	6.8m (2)	2:37.15	27.99s	28.71s
7	GOV STARZZZ	4	17.0m	13.0m (0)	13.2m (1)	2:37.15	28.01s	28.26s
1	MAJOR OVERS	5	22.5m	17.2m (0)	16.4m (2)	2:37.56	27.94s	28.42s
11	STRAUNY	6	32.7m	2.8m (1)	6.6m (1)	2:38.31	28.26s	29.82s
4	BEACH CAPTAIN	7	42.5m	8.6m (0)	12.6m (0)	2:39.03	28.28s	30.08s
9	CALL TO ARMS	8	44.6m	11.0m (1)	11.6m (2)	2:39.18	28.04s	30.30s
2	ALFA PRINCESS	9	100.5m	55.0m (0)	70.0m (0)	2:43.30	29.04s	30.12s
10	MACHLANI	10	100.8m	24.0m (0)	60.0m (0)	2:43.32	30.51s	30.84s

Finish Position and metres gained

First Arrow shows distance gain/loss from 2nd Qtr to 3rd Qtr, Second Arrow shows distance gain/loss from 3rd Qtr to Finish Blue arrow indicates best gain in these quarters.











Pinjarra Race 9 Distance 2185m


Monday, 18 November 2024

Gross Time: 2:40.30 MileRate: 1:58.10 LeadTime: 42.80s First Qtr: 31.40s Second Qtr: 29.10s Third Qtr: 28.70s Fourth Qtr: 28.30s

DATA TABLE: 800 / 400 Posi's are position from leader and (how wide the horse was at that position)

	Horse	Plc			400 Posi		3rd Qtr	
3	QUINTON	1	0.0m	6.4m (1)	4.6m (1)	2:40.30	28.57s	27.98s
1	PETES HONOUR	2	0.2m	0.0m (0)	0.0m (0)	2:40.31	28.70s	28.31s
7	JIMMY ROCKS	3	4.8m	2.6m (1)	0.6m (1)	2:40.66	28.56s	28.60s
5	LADY CAMEL	4	11.4m	10.4m (1)	8.8m (1)	2:41.15	28.59s	28.48s
6	MY SILVER SPOON	5	15.4m	13.4m (2)	3.6m (2)	2:41.45	28.01s	29.13s
2	IDEAL INTEREST	6	15.8m	8.2m (0)	8.4m (0)	2:41.47	28.72s	28.82s
4	BIG BOZZ	7	20.4m	16.2m (0)	7.8m (2)	2:41.82	28.11s	29.19s
8	NUCLEAR CRUISER	8	23.4m	4.2m (0)	4.4m (0)	2:42.04	28.72s	29.64s
9	COPY OF PARIS	9	27.0m	12.2m (0)	13.2m (0)	2:42.31	28.78s	29.27s
10	TOMMY PRICE	10	73.5m	14.2m (1)	13.6m (1)	2:45.77	28.69s	32.51s

Finish Position and metres gained First Arrow shows distance gain/loss from 2nd Qtr to 3rd Qtr, Second Arrow shows distance gain/loss from 3rd Qtr to Finish Blue arrow indicates best gain in these quarters. 10.0 11.8 11.8 11.8 12.6 13.8 14.6 15.8 16.6 17.4 18.4 19.8 11.8 1







RISE Digital, Harness Racing Australia nor the provider accepts any responsibility for the completeness or accuracy of any of the information contained herein, and makes no representations about its suitability for any particular purpose. Users should make their own judgements about those matters and/or seek independent advice. You assume all risks associated with use of data provided on this page