Northam Race 1 Distance 2190m

Saturday, 7 September 2024

Gross Time: 2:43.40 MileRate: 2:00.10 LeadTime: 45.50s First Qtr: 31.30s Second Qtr: 30.00s Third Qtr: 27.90s Fourth Qtr: 28.70s

DATA TABLE: 800 / 400 Posi's are position from leader and (how wide the horse was at that position)

| No | Horse | Plc | Mar | 800 Posi | 400 Posi | Time | 3rd Qtr | 4th Qt |
|----|---------------------|-----|-------|-----------|-----------|---------|---------|--------|
| 1 | MY SILVER SPOON | 1 | 0.0m | 0.0m (0) | 0.0m (0) | 2:43.40 | 27.90s | 28.70s |
| 7 | ALLWOODS CHEVRON | 2 | 12.6m | 5.4m (0) | 10.4m (0) | 2:44.35 | 28.25s | 28.86s |
| 8 | MISS KNOWALL | 3 | 18.5m | 10.4m (0) | 14.8m (0) | 2:44.79 | 28.21s | 28.96s |
| 3 | CODENAME ELLIOT | 4 | 21.2m | 15.4m (0) | 19.4m (0) | 2:45.00 | 28.18s | 28.83s |
| 4 | TEMPT THE STARS | 5 | 21.6m | 7.6m (1) | 13.4m (1) | 2:45.03 | 28.30s | 29.29s |
| 5 | DEL BOCAVISTA BAY | 6 | 23.6m | 11.8m (1) | 15.8m (2) | 2:45.18 | 28.17s | 29.26s |
| 6 | JOEYS ON A ROLL | 7 | 39.6m | 3.2m (1) | 20.8m (1) | 2:46.38 | 29.12s | 30.04s |

Finish Position and metres gained

First Arrow shows distance gain/loss from 2nd Qtr to 3rd Qtr,
Second Arrow shows distance gain/loss from 3rd Qtr to Finish
Blue arrow indicates best gain in these quarters

-5.0

-2.2

-4.4

-3.7

-4.0

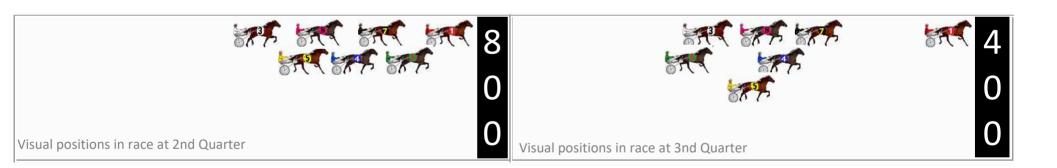
3

-1.8

-5.8

4

-8.2







Northam Race 2 Distance 1780m

Saturday, 7 September 2024

Gross Time: 2:10.00 MileRate: 1:57.50 LeadTime: 13.10s First Qtr: 29.20s Second Qtr: 29.90s Third Qtr: 29.40s Fourth Qtr: 28.40s

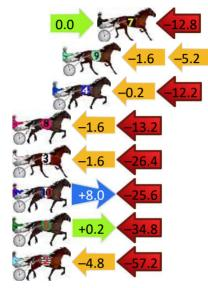
DATA TABLE: 800 / 400 Posi's are position from leader and (how wide the horse was at that position)

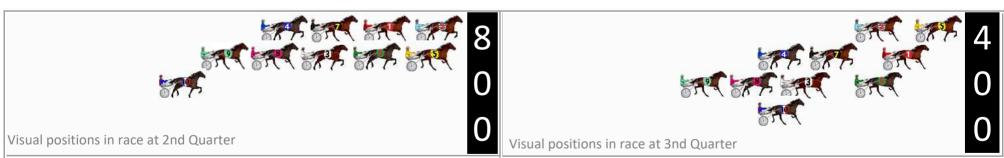
| | Horse | Plc | Mar | 800 Posi | 400 Posi | Time | 3rd Qtr | 4th Qt |
|----|--------------------|-----|-------|-----------|-----------|---------|---------|--------|
| 1 | JOHNNY LOMBO | 1 | 0.0m | 4.2m (0) | 2.6m (1) | 2:10.00 | 29.28s | 28.22s |
| 5 | LETS ROCK TONIGHT | 2 | 1.9m | 0.8m (1) | 0.0m (0) | 2:10.14 | 29.34s | 28.53s |
| 7 | HOT CINDER | 3 | 21.2m | 8.4m (0) | 8.4m (1) | 2:11.58 | 29.42s | 29.30s |
| 9 | BETTERTHAN SECRET | 4 | 24.0m | 17.2m (1) | 18.8m (2) | 2:11.79 | 29.52s | 28.77s |
| 4 | GLADYS GUGMAN | 5 | 24.8m | 12.4m (0) | 12.6m (1) | 2:11.85 | 29.43s | 29.26s |
| 8 | JILLIBY JAKE | 6 | 28.0m | 13.2m (1) | 14.8m (2) | 2:12.09 | 29.53s | 29.33s |
| 3 | LORD PUBLISHER | 7 | 37.2m | 9.2m (1) | 10.8m (2) | 2:12.78 | 29.55s | 30.26s |
| 10 | WALSH | 8 | 38.2m | 20.6m (2) | 12.6m (3) | 2:12.85 | 28.86s | 30.21s |
| 6 | ROSIES LAST ATTACK | 9 | 39.6m | 5.0m (1) | 4.8m (2) | 2:12.95 | 29.43s | 30.86s |
| 2 | WATCH ME WAVE | 10 | 62.0m | 0.0m (0) | 4.8m (0) | 2:14.63 | 29.82s | 32.44s |

Finish Position and metres gained

First Arrow shows distance gain/loss from 2nd Qtr to 3rd Qtr, Second Arrow shows distance gain/loss from 3rd Qtr to Finish Blue arrow indicates best gain in these quarters.











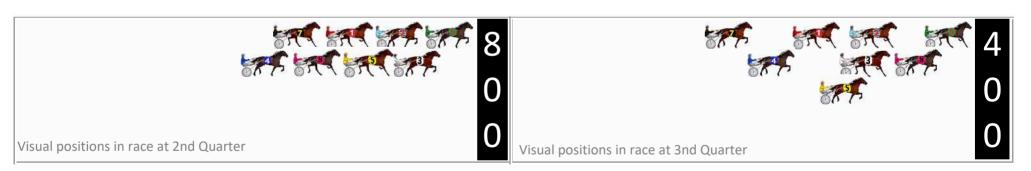
Northam Race 3 Distance 2190m

Saturday, 7 September 2024

Gross Time: 2:44.90 MileRate: 2:01.20 LeadTime: 44.50s First Qtr: 31.80s Second Qtr: 31.70s Third Qtr: 28.50s Fourth Qtr: 28.40s

DATA TABLE: 800 / 400 Posi's are position from leader and (how wide the horse was at that position)

| | Horse | Plc | Mar | 800 Posi | 400 Posi | | 3rd Qtr | |
|---|-----------------------|-----|-------|-----------|-----------|---------|---------|--------|
| 6 | TRIGWELL ROAD | 1 | 0.0m | 0.0m (0) | 0.0m (0) | 2:44.90 | 28.50s | 28.40s |
| 8 | BLACKROCK | 2 | 4.6m | 10.6m (1) | 2.4m (1) | 2:45.24 | 27.92s | 28.56s |
| 1 | ITS JUSTA SHOTAWAY | 3 | 5.8m | 8.0m (0) | 10.6m (0) | 2:45.33 | 28.68s | 28.06s |
| 5 | STRIKE MASTER | 4 | 7.0m | 6.6m (1) | 8.4m (2) | 2:45.42 | 28.63s | 28.30s |
| 2 | JAMIE KIM | 5 | 8.2m | 4.0m (0) | 6.0m (0) | 2:45.51 | 28.64s | 28.56s |
| 3 | HES THUNDER | 6 | 9.6m | 2.6m (1) | 6.8m (1) | 2:45.62 | 28.80s | 28.60s |
| 7 | GOODONYA MATE | 7 | 14.7m | 12.2m (0) | 17.6m (0) | 2:46.00 | 28.88s | 28.20s |
| 4 | SHES A MARE | 8 | 22.0m | 14.8m (1) | 14.2m (1) | 2:46.54 | 28.46s | 28.95s |







Northam Race 4 Distance 1780m


Saturday, 7 September 2024

Gross Time: 2:11.70 MileRate: 1:59.00 LeadTime: 11.30s First Qtr: 31.80s Second Qtr: 31.70s Third Qtr: 28.50s Fourth Qtr: 28.40s

DATA TABLE: 800 / 400 Posi's are position from leader and (how wide the horse was at that position)

| No | Horse | Plc | Mar | 800 Posi | 400 Posi | Time | 3rd Qtr | 4th Qt |
|----|-----------------|-----|-------|-----------|-----------|---------|---------|--------|
| 10 | FOLLOW THE ARK | 1 | 0.0m | 8.0m (0) | 8.4m (0) | 2:11.70 | 28.53s | 27.81s |
| 9 | SPUDMEISTER | 2 | 3.8m | 22.8m (2) | 7.8m (2) | 2:11.98 | 27.44s | 28.12s |
| 1 | JUST ALL STYLE | 3 | 4.2m | 0.0m (0) | 0.0m (0) | 2:12.01 | 28.50s | 28.70s |
| 7 | MEGA RAGE | 4 | 5.4m | 4.0m (0) | 4.4m (0) | 2:12.10 | 28.53s | 28.47s |
| 5 | KEAYANG JIGSAW | 5 | 9.6m | 2.4m (1) | 1.2m (1) | 2:12.42 | 28.42s | 28.99s |
| 2 | CIAO BABE | 6 | 10.9m | 12.0m (0) | 12.8m (0) | 2:12.51 | 28.56s | 28.27s |
| 8 | MANGO TANGO | 7 | 13.1m | 22.2m (1) | 14.0m (1) | 2:12.68 | 27.92s | 28.34s |
| 4 | FIVE STAR KEVIN | 8 | 14.8m | 11.8m (1) | 3.6m (2) | 2:12.80 | 27.92s | 29.19s |
| 6 | CLASSICAL ELLIE | 9 | 15.5m | 17.2m (1) | 10.2m (1) | 2:12.86 | 28.01s | 28.77s |
| 3 | ALTA EGO | 10 | 16.2m | 6.8m (1) | 5.8m (1) | 2:12.91 | 28.43s | 29.13s |









Northam Race 5 Distance 2620m

Saturday, 7 September 2024

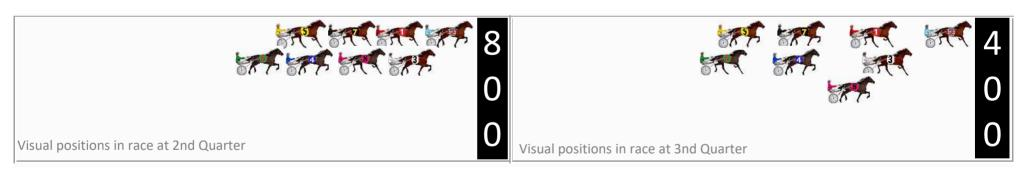
Gross Time: 3:19.00 MileRate: 2:02.20 LeadTime: 80.70s First Qtr: 31.40s Second Qtr: 30.80s Third Qtr: 28.20s Fourth Qtr: 27.90s

DATA TABLE: 800 / 400 Posi's are position from leader and (how wide the horse was at that position)

| | Horse | Plc | Mar | | 400 Posi | | 3rd Qtr | |
|---|----------------|-----|-------|-----------|-----------|---------|---------|--------|
| 2 | WINEGUM | 1 | 0.0m | 0.0m (0) | 0.0m (0) | 3:19.00 | 28.20s | 27.90s |
| 8 | MIKIPELO | 2 | 4.8m | 7.0m (1) | 7.8m (2) | 3:19.35 | 28.25s | 27.69s |
| 3 | THE WAND WAVER | 3 | 6.6m | 3.0m (1) | 5.0m (1) | 3:19.48 | 28.34s | 28.01s |
| 6 | EYE BETTER | 4 | 9.7m | 15.2m (1) | 18.0m (1) | 3:19.71 | 28.39s | 27.32s |
| 4 | ELLUCIFER | 5 | 10.5m | 11.2m (1) | 12.2m (1) | 3:19.77 | 28.27s | 27.78s |
| 1 | ADDA PARIS | 6 | 10.6m | 4.0m (0) | 6.0m (0) | 3:19.78 | 28.34s | 28.22s |
| 5 | FIREBRACE | 7 | 11.9m | 12.0m (0) | 16.6m (0) | 3:19.87 | 28.52s | 27.57s |
| 7 | IM EUGENE | 8 | 15.3m | 7.8m (0) | 11.8m (0) | 3:20.12 | 28.48s | 28.14s |

First Arrow shows distance gain/loss from 2nd Qtr to 3rd Qtr, Second Arrow shows distance gain/loss from 3rd Qtr to Finish Blue arrow indicates best gain in these quarters. -0.8 -1.6 -1.0 41 +1.7

Finish Position and metres gained







Northam Race 6 Distance 1780m


Saturday, 7 September 2024

Gross Time: 2:14.10 MileRate: 2:01.20 LeadTime: 14.10s First Qtr: 31.50s Second Qtr: 30.60s Third Qtr: 29.40s Fourth Qtr: 28.50s

DATA TABLE: 800 / 400 Posi's are position from leader and (how wide the horse was at that position)

| | Horse | Plc | | | 400 Posi | | 3rd Qtr | |
|---|-----------------|-----|-------|-----------|-----------|---------|---------|--------|
| 7 | ZUEDE | 1 | 0.0m | 4.0m (0) | 4.0m (0) | 2:14.10 | 29.40s | 28.22s |
| 6 | CRACKA TINNY | 2 | 0.1m | 1.2m (1) | 1.2m (1) | 2:14.11 | 29.40s | 28.42s |
| 4 | IMMACHULATE | 3 | 2.2m | 5.2m (1) | 5.4m (1) | 2:14.26 | 29.41s | 28.27s |
| 1 | CROWDED REACTOR | 4 | 2.5m | 0.0m (0) | 0.0m (0) | 2:14.29 | 29.40s | 28.68s |
| 8 | BATAVIA PLAYBOY | 5 | 6.4m | 8.2m (0) | 9.4m (0) | 2:14.58 | 29.48s | 28.29s |
| 9 | GORDON | 6 | 6.9m | 12.4m (0) | 14.8m (1) | 2:14.62 | 29.56s | 27.94s |
| 5 | ROCKINTHEBOX | 7 | 10.1m | 16.6m (0) | 19.4m (1) | 2:14.86 | 29.59s | 27.84s |
| 2 | METEOROID | 8 | 21.4m | 9.2m (1) | 10.2m (1) | 2:15.70 | 29.48s | 29.29s |

Finish Position and metres gained First Arrow shows distance gain/loss from 2nd Qtr to 3rd Qtr, Second Arrow shows distance gain/loss from 3rd Qtr to Finish Blue arrow indicates best gain in these quarters. 0.0 +4.0 -0.2 +4.0 -1.1 -0.2 +3.0 -2.5 -1.2 +3.0 -2.4 +7.9







Northam Race 7 Distance 1780m

Saturday, 7 September 2024

Gross Time: 2:17.70 MileRate: 2:04.50 LeadTime: 14.10s First Qtr: 32.90s Second Qtr: 32.40s Third Qtr: 29.50s Fourth Qtr: 28.80s

DATA TABLE: 800 / 400 Posi's are position from leader and (how wide the horse was at that position)

| No | Horse | Plc | Mar | 800 Posi | 400 Posi | Time | 3rd Qtr | 4th Qt |
|----|-----------------------|-----|-------|-----------|-----------|---------|---------|--------|
| 1 | WATCHING LIPPY | 1 | 0.0m | 0.0m (0) | 0.0m (0) | 2:17.70 | 29.50s | 28.80s |
| 6 | SHECANPLAY | 2 | 2.0m | 13.6m (0) | 13.4m (2) | 2:17.85 | 29.48s | 27.98s |
| 5 | OUR SERAPHINA | 3 | 3.6m | 3.0m (1) | 0.0m (1) | 2:17.97 | 29.29s | 29.06s |
| 4 | BONPOPPY | 4 | 3.9m | 7.0m (1) | 4.6m (1) | 2:17.99 | 29.33s | 28.75s |
| 2 | MISS VINCENZA | 5 | 6.5m | 11.0m (1) | 4.2m (2) | 2:18.19 | 29.01s | 28.96s |
| 7 | SUKHOVEY WINDCHIME | 6 | 11.3m | 9.0m (0) | 11.4m (1) | 2:18.55 | 29.67s | 28.79s |
| 3 | ICANPLAY | 7 | 11.4m | 4.6m (0) | 7.4m (0) | 2:18.56 | 29.71s | 29.09s |

Finish Position and metres gained First Arrow shows distance gain/loss from 2nd Qtr to 3rd Qtr, Second Arrow shows distance gain/loss from 3rd Qtr to Finish Blue arrow indicates best gain in these quarters. +0.2 +11.4 +3.0 5 -3.6 +2.4 +0.7 -2.8 -2.8 -4.0

