



Harness Analyser

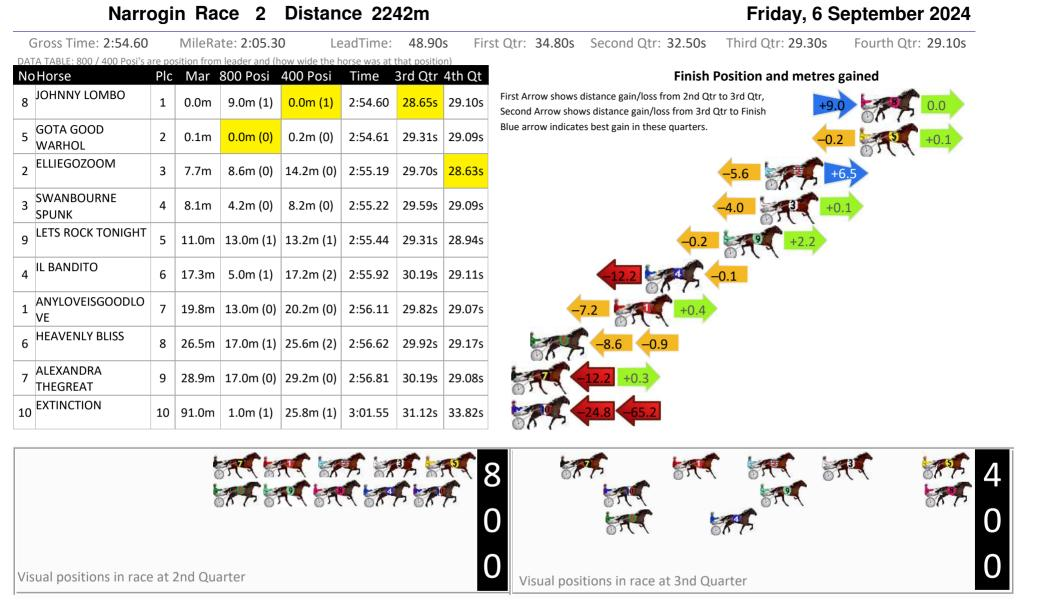
Visual positions in race at 3nd Quarter

www.facebook.com/PJHarnessRacin

Sectional Analysis Software

Not just form

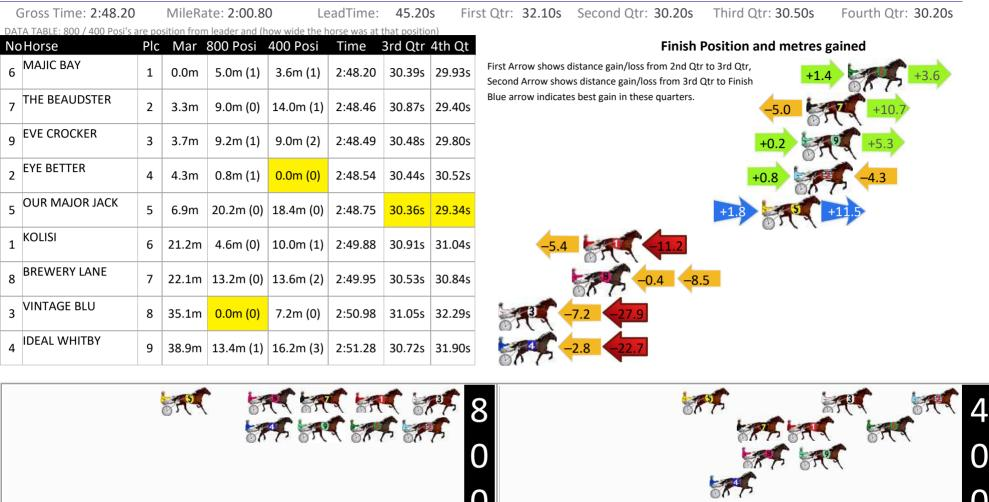








RISE Digital, Harness Racing Australia nor the provider accepts any responsibility for the completeness or accuracy of any of the information contained herein, and makes no representations about its suitability for any particular purpose. Users should make their own judgements about those matters and/or seek independent advice. You assume all risks associated with use of data provided on this page



Visual positions in race at 2nd Quarter

v v Visual positions in race at 3nd Quarter

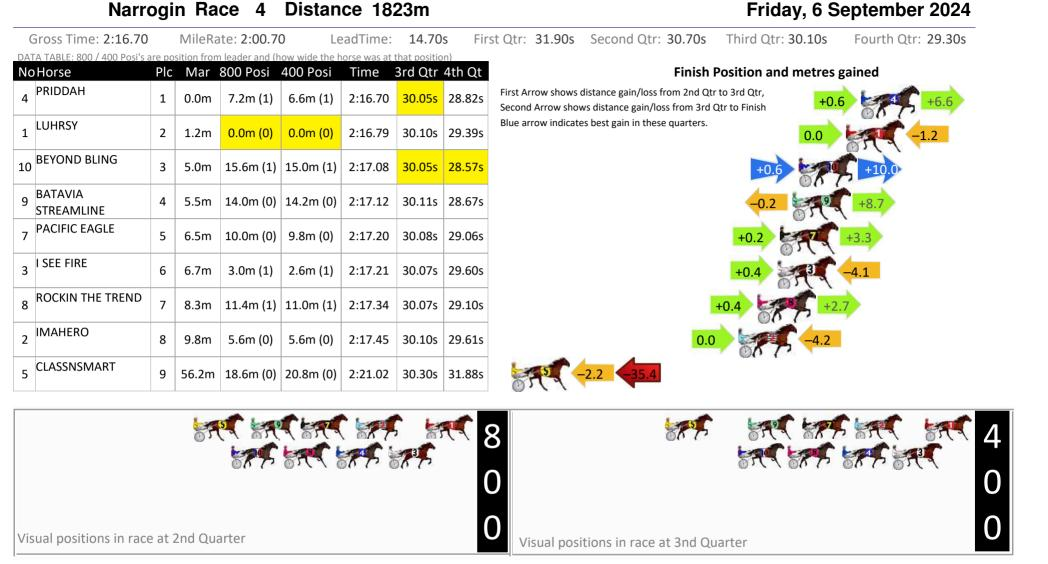


Narrogin Race 3 Distance 2242m



RISE Digital, Harness Racing Australia nor the provider accepts any responsibility for the completeness or accuracy of any of the information contained herein, and makes no representations about its suitability for any particular purpose. Users should make their own judgements about those matters and/or seek independent advice. You assume all risks associated with use of data provided on this page

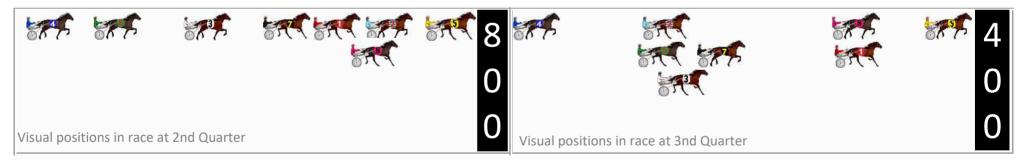
Friday, 6 September 2024





RISE Digital, Harness Racing Australia nor the provider accepts any responsibility for the completeness or accuracy of any of the information contained herein, and makes no representations about its suitability for any particular purpose. Users should make their own judgements about those matters and/or seek independent advice. You assume all risks associated with use of data provided on this page



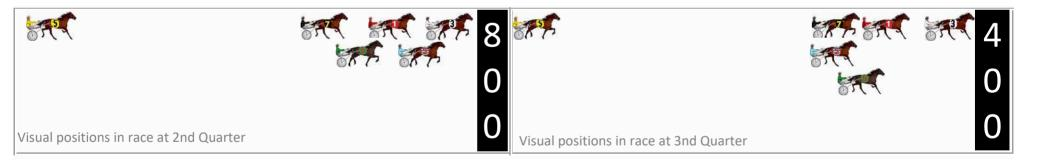






RISE Digital, Harness Racing Australia nor the provider accepts any responsibility for the completeness or accuracy of any of the information contained herein, and makes no representations about its suitability for any particular purpose. Users should make their own judgements about those matters and/or seek independent advice. You assume all risks associated with use of data provided on this page

Narrogin Race 6 Distance 2242m Friday, 6 September 2024 Gross Time: 2:53.60 MileRate: 2:04.60 First Qtr: 32.40s Second Qtr: 30.70s Third Qtr: 29.60s Fourth Qtr: 31.50s LeadTime: 49.40s DATA TABLE: 800 / 400 Posi's are position from leader and (how wide the horse was at that position) NoHorse Plc Mar 800 Posi 400 Posi Time 3rd Qtr 4th Qt **Finish Position and metres gained** 3 SAVE THIS DANCE First Arrow shows distance gain/loss from 2nd Qtr to 3rd Qtr. 0.0m (0) 2:53.60 29.60s 31.50s 1 0.0m 0.0m (0) Second Arrow shows distance gain/loss from 3rd Qtr to Finish Blue arrow indicates best gain in these guarters. INEEDA DRINK 6 2 7.0m (2) 29.60s 31.06s 1.4m 7.2m (1) 2:53.72 MUMMAS LITTLE 1 3 6.3m 4.6m (0) 5.0m (0) 2:54.12 29.63s 31.60s STAR SUB MARINER 24.4m | 10.0m (0) 4 9.0m (0) 2:55.61 29.49s 32.71s THE THIRSTY VET 2 5 30.09s 32.80s 25.8m 2.2m (1) 9.2m (1) 2:55.72 NEVERTELLMETHEO 5 6 54.4m 40.0m (0) 42.0m (0) 2:58.08 29.72s 32.47s DDS FUNKY MUSIC 7 99.8m 65.0m (0) 80.0m (0) 3:01.81 33.05s 30.69s







RISE Digital, Harness Racing Australia nor the provider accepts any responsibility for the completeness or accuracy of any of the information contained herein, and makes no representations about its suitability for any particular purpose. Users should make their own judgements about those matters and/or seek independent advice. You assume all risks associated with use of data provided on this page