# Pinjarra Race 1 Distance 2185m

### Monday, 16 September 2024

Gross Time: 2:42.60 MileRate: 1:59.80 LeadTime: 43.70s First Qtr: 32.40s Second Qtr: 31.30s Third Qtr: 27.40s Fourth Qtr: 27.80s

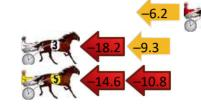
DATA TABLE: 800 / 400 Posi's are position from leader and (how wide the horse was at that position)


No	Horse	Plc	Mar	800 Posi	400 Posi	Time	3rd Qtr	4th Qt
4	XPRESS PARTY	1	0.0m	4.0m (0)	0.0m (1)	2:42.60	27.13s	27.80s
2	MAD MONDAY	2	13.4m	0.0m (0)	2.2m (0)	2:43.58	27.55s	28.57s
1	DOWNBYTHEAVENU E	3	15.0m	8.6m (0)	14.8m (0)	2:43.70	27.83s	27.81s
3	RAVENOUS ROMEO	4	40.5m	13.0m (0)	31.2m (0)	2:45.56	28.64s	28.44s
5	REPOSSESSION	5	42.8m	17.4m (0)	32.0m (1)	2:45.73	28.40s	28.55s

### **Finish Position and metres gained**

First Arrow shows distance gain/loss from 2nd Qtr to 3rd Qtr, Second Arrow shows distance gain/loss from 3rd Qtr to Finish Blue arrow indicates best gain in these quarters.











# Pinjarra Race 2 Distance 2692m

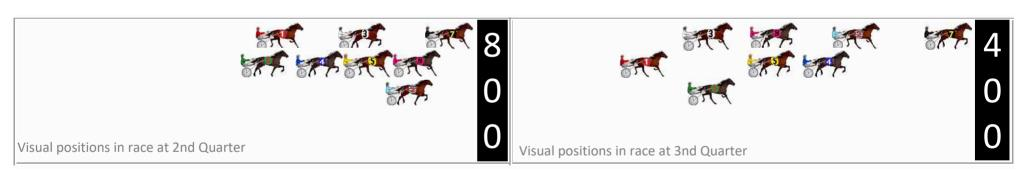
### Monday, 16 September 2024

Gross Time: 3:23.20 MileRate: 2:01.50 LeadTime: 82.60s First Qtr: 30.90s Second Qtr: 29.60s Third Qtr: 29.60s Fourth Qtr: 30.50s

DATA TABLE: 800 / 400 Posi's are position from leader and (how wide the horse was at that position)

	Horse	Plc		800 Posi	400 Posi		3rd Qtr	
7	THATS NOT MY GAIT	1	0.0m	0.0m (0)	0.0m (0)	3:23.20	29.60s	30.50s
5	SELLUNE	2	11.2m	6.6m (1)	14.2m (1)	3:24.09	30.17s	30.27s
4	SUNNYS LITTLE ROSE	3	15.3m	10.4m (1)	9.8m (1)	3:24.42	29.55s	30.92s
2	MRIYA DREAM	4	34.8m	3.2m (2)	7.4m (0)	3:25.98	29.88s	32.58s
6	STAY FOCUSED	5	34.8m	14.8m (1)	19.0m (2)	3:25.98	29.90s	31.70s
1	THE BEAT	6	46.8m	13.6m (0)	24.4m (1)	3:26.94	30.38s	32.20s
8	MAJESTIC MARION	7	51.8m	2.6m (1)	14.0m (0)	3:27.33	30.41s	33.37s
3	YOUR KIDDING	8	66.1m	7.0m (0)	19.4m (0)	3:28.48	30.47s	34.04s

# Finish Position and metres gained First Arrow shows distance gain/loss from 2nd Qtr to 3rd Qtr, Second Arrow shows distance gain/loss from 3rd Qtr to Finish Blue arrow indicates best gain in these quarters. -7.6 -4.2 -4.2 -15.8 -10.8 -22.4 -11.4 -37.8







# Pinjarra Race 3 Distance 1684m


### Monday, 16 September 2024

Gross Time: 2:05.40 MileRate: 1:59.80 LeadTime: 5.40s First Qtr: 30.60s Second Qtr: 32.50s Third Qtr: 29.00s Fourth Qtr: 27.90s

DATA TABLE: 800 / 400 Posi's are position from leader and (how wide the horse was at that position)

	Horse	Plc			400 Posi		3rd Qtr	
1	MISS KNOWALL	1	0.0m	0.0m (0)	0.0m (0)	2:05.40	29.00s	27.90s
3	JUST ALL STYLE	2	0.8m	3.0m (1)	0.4m (1)	2:05.46	28.82s	27.93s
6	INTERNAL AFFAIRS	3	3.2m	7.2m (1)	3.8m (2)	2:05.63	28.76s	27.86s
2	EE JAY WHY	4	8.1m	4.0m (0)	4.8m (0)	2:05.99	29.06s	28.13s
7	FUNKY MUSIC	5	10.9m	20.8m (1)	8.2m (2)	2:06.20	28.11s	28.09s
5	EBEE AVIATOR	6	13.3m	16.2m (1)	13.2m (2)	2:06.38	28.79s	27.91s
4	GRIN DESTINY	7	24.8m	11.4m (1)	9.0m (1)	2:07.22	28.85s	29.00s
8	WHOOPSADAISY	8	30.0m	8.6m (0)	10.2m (0)	2:07.60	29.14s	29.27s
9	DEBRENIKA	9	30.6m	12.8m (0)	14.4m (0)	2:07.64	29.14s	29.02s

# 







# Pinjarra Race 4 Distance 1684m

### Monday, 16 September 2024

First Qtr: 28.40s Second Qtr: 29.70s Third Qtr: 27.40s Gross Time: 1:59.30 MileRate: 1:54.00 Fourth Qtr: 28.70s LeadTime: 5.10s

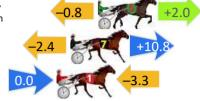
DATA TABLE: 800 / 400 Posi's are position from leader and (how wide the horse was at that position)

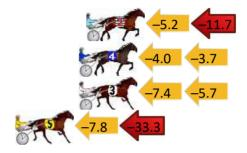
	Horse	Plc		800 Posi	400 Posi		3rd Qtr	
6	OUR SANDY SHORE	1	0.0m	1.2m (1)	2.0m (1)	1:59.30	27.46s	28.56s
7	OUR LADY JEN	2	2.2m	10.6m (1)	13.0m (2)	1:59.47	27.58s	27.93s
1	CHILLI PUNTER	3	3.3m	0.0m (0)	0.0m (0)	1:59.55	27.39s	28.94s
2	CLASSICAL ELLIE	4	22.3m	5.4m (0)	10.6m (0)	2:00.98	27.74s	29.53s
4	LUCIENNE	5	22.9m	15.2m (0)	19.2m (1)	2:01.03	27.67s	28.96s
3	IMAHERO	6	22.9m	9.8m (0)	17.2m (0)	2:01.03	27.91s	29.11s
5	SWEET SUZI	7	47.7m	6.6m (1)	14.4m (1)	2:02.89	27.89s	31.08s

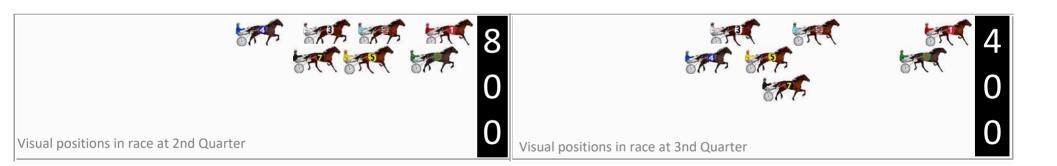
### Finish Position and metres gained

First Arrow shows distance gain/loss from 2nd Qtr to 3rd Qtr, Second Arrow shows distance gain/loss from 3rd Qtr to Finish

Blue arrow indicates best gain in these quarters.











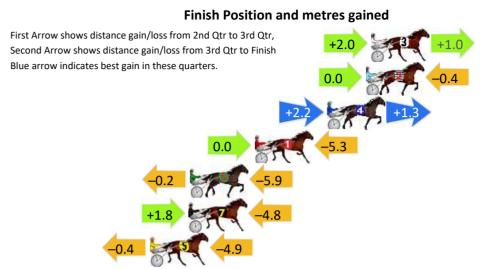
# Pinjarra Race 5 Distance 2185m

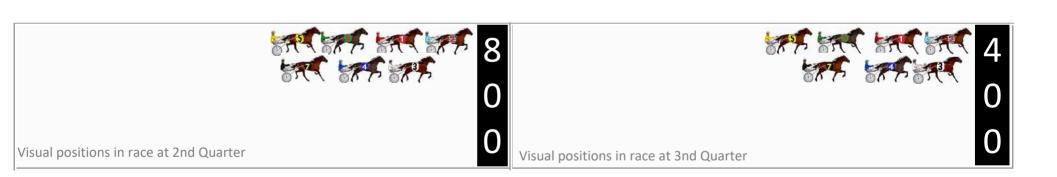
### Monday, 16 September 2024

Gross Time: 2:38.80 MileRate: 1:57.00 LeadTime: 43.10s First Qtr: 31.00s Second Qtr: 29.70s Third Qtr: 27.50s Fourth Qtr: 27.50s

DATA TABLE: 800 / 400 Posi's are position from leader and (how wide the horse was at that position)

No	Horse	Plc	Mar	800 Posi	400 Posi	Time	3rd Qtr	4th Qt
3	GOLDEN LODE	1	0.0m	3.0m (1)	1.0m (1)	2:38.80	27.36s	27.43s
2	SWEET LUCIFER	2	0.4m	0.0m (0)	0.0m (0)	2:38.83	27.50s	27.53s
4	MAJOR JAY	3	3.5m	7.0m (1)	4.8m (1)	2:39.05	27.35s	27.41s
1	ON THE BACK FOOT	4	9.3m	4.0m (0)	4.0m (0)	2:39.47	27.50s	27.86s
6	RAMBO RABBIT	5	14.5m	8.4m (0)	8.6m (0)	2:39.85	27.51s	27.90s
7	COLORADO BANNER	6	14.6m	11.6m (1)	9.8m (1)	2:39.86	27.38s	27.83s
5	LUKE ATTACK	7	17.7m	12.4m (0)	12.8m (0)	2:40.08	27.53s	27.83s









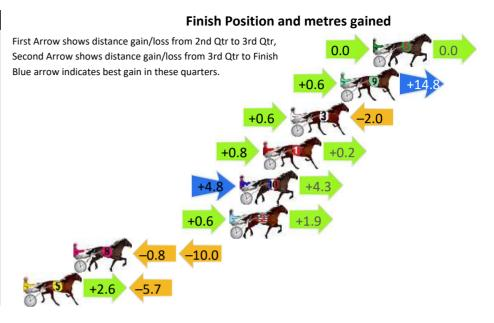
# Pinjarra Race 6 Distance 2185m


### Monday, 16 September 2024

Gross Time: 2:36.20 MileRate: 1:55.10 LeadTime: 40.70s First Qtr: 29.20s Second Qtr: 29.60s Third Qtr: 27.60s Fourth Qtr: 29.10s

DATA TABLE: 800 / 400 Posi's are position from leader and (how wide the horse was at that position)

	Horse	Plc			400 Posi		3rd Qtr	
6	BLAZE COOPS	1	0.0m	0.0m (0)	0.0m (0)	2:36.20	27.60s	29.10s
9	HEAVENLY WAGE	2	2.6m	18.0m (0)	17.4m (0)	2:36.40	27.59s	28.03s
3	TANTABIDDI	3	6.6m	5.2m (0)	4.6m (0)	2:36.70	27.55s	29.24s
1	VELOCIPEDE	4	8.8m	9.8m (0)	9.0m (1)	2:36.87	27.54s	29.09s
10	TORPEDO ROCK	5	10.7m	19.8m (1)	15.0m (2)	2:37.02	27.27s	28.79s
2	ABSOLUTE DELIGHT	6	11.5m	14.0m (0)	13.4m (0)	2:37.08	27.56s	28.96s
8	CLASSNSMART	7	24.0m	13.2m (1)	14.0m (1)	2:38.03	27.64s	29.82s
5	ROCKANDROLLARTIS T	8	28.3m	25.2m (0)	22.6m (0)	2:38.36	27.41s	29.51s









# Pinjarra Race 7 Distance 2631m

### Monday, 16 September 2024

Gross Time: 3:16.30 MileRate: 1:58.70 LeadTime: 79.00s First Qtr: 29.80s Second Qtr: 30.20s Third Qtr: 28.00s Fourth Qtr: 29.30s

DATA TABLE: 800 / 400 Posi's are position from leader and (how wide the horse was at that position)

No	Horse	Plc	Mar	800 Posi	400 Posi	Time	3rd Qtr	4th Qt
8	PAROQUET	1	0.0m	1.4m (1)	1.0m (1)	3:16.30	27.97s	29.23s
1	BEACH CAPTAIN	2	0.8m	0.0m (0)	0.0m (0)	3:16.36	28.00s	29.36s
2	JILL MACH	3	1.9m	4.0m (0)	4.4m (0)	3:16.45	28.03s	29.12s
4	AMERICAN CRUISE	4	3.0m	5.4m (1)	5.0m (1)	3:16.53	27.97s	29.15s
7	MY ULTIMATE BAXTER	5	3.2m	13.6m (1)	13.6m (1)	3:16.55	28.02s	28.54s
3	DOCTOR STEVE	6	10.9m	12.0m (0)	12.6m (0)	3:17.14	28.05s	29.18s
6	MASTER LEIGHTON	7	11.2m	9.2m (1)	9.2m (1)	3:17.16	28.00s	29.45s
9	GOOD TIMES AHEAD	8	11.7m	16.0m (0)	16.6m (0)	3:17.20	28.05s	28.94s
5	THE WILDCARD	9	13.4m	8.0m (0)	8.4m (0)	3:17.33	28.02s	29.66s

# 





Sectional Analysis Software

Not just form | Free Trial

www.facebook.com/PJHarnessRacing

RISE Digital, Harness Racing Australia nor the provider accepts any responsibility for the completeness or accuracy of any of the information contained herein, and makes no representations about its suitability for any particular purpose. Users should make their own judgements about those matters and/or seek independent advice. You assume all risks associated with use of data provided on this page


# Pinjarra Race 8 Distance 2185m

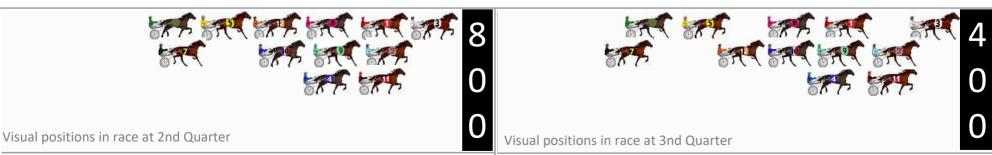
### Monday, 16 September 2024

Gross Time: 2:46.90 MileRate: 2:03.00 LeadTime: 45.00s First Qtr: 32.70s Second Qtr: 31.40s Third Qtr: 28.60s Fourth Qtr: 29.20s

DATA TABLE: 800 / 400 Posi's are position from leader and (how wide the horse was at that position)

No	Horse	Plc	Mar	800 Posi	400 Posi	Time	3rd Qtr	4th Qt
3	CONTROL QUEEN	1	0.0m	0.0m (0)	0.0m (0)	2:46.90	28.60s	29.20s
2	WALLEN	2	3.7m	3.6m (1)	3.0m (1)	2:47.18	28.56s	29.25s
12	SWITCH BLADE	3	5.3m	12.6m (0)	15.4m (1)	2:47.31	28.81s	28.47s
9	IDONTWANABEAPIR ATE	4	6.9m	7.8m (1)	7.4m (1)	2:47.43	28.57s	29.16s
5	CODENAME ELLIOT	5	9.0m	16.8m (0)	18.2m (0)	2:47.59	28.71s	28.53s
11	MORE THAN HONOURED	6	11.7m	4.2m (2)	3.4m (2)	2:47.80	28.54s	29.80s
6	SHOAL BAY	7	14.3m	21.0m (0)	22.8m (0)	2:48.00	28.74s	28.58s
1	STAR OF THE GALAXY	8	15.6m	4.0m (0)	6.8m (0)	2:48.09	28.79s	29.84s
8	FLY EAGLEROSE	9	15.7m	8.4m (0)	11.4m (0)	2:48.10	28.81s	29.51s
10	CABIN FEVER	10	22.0m	12.2m (1)	11.4m (1)	2:48.59	28.53s	29.97s
4	POCKETFUL OF POSIE	11	26.3m	8.6m (2)	8.2m (2)	2:48.91	28.56s	30.51s
7	IM GRAFTER	12	30.9m	20.2m (1)	24.4m (1)	2:49.27	28.90s	29.67s









RISE Digital, Harness Racing Australia nor the provider accepts any responsibility for the completeness or accuracy of any of the information contained herein, and makes no representations about its suitability for any particular purpose. Users should make their own judgements about those matters and/or seek independent advice. You assume all risks associated with use of data provided on this page

### Pinjarra Race 9 Distance 1684m


### Monday, 16 September 2024

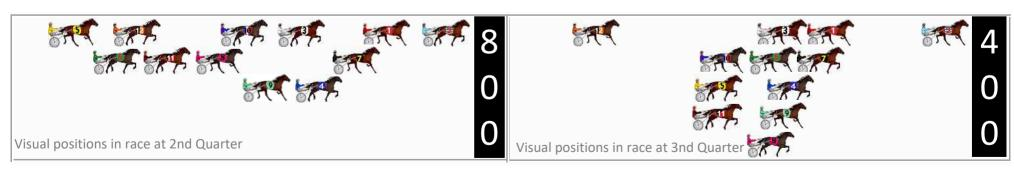
Gross Time: 2:00.50 MileRate: 1:55.20 LeadTime: 5.50s First Qtr: 27.60s Second Qtr: 28.90s Third Qtr: 28.70s Fourth Qtr: 29.80s

DATA TABLE: 800 / 400 Posi's are position from leader and (how wide the horse was at that position)

No	Horse	Plc	Mar	800 Posi	400 Posi	Time	3rd Qtr	4th Qt
2	MEGA RAGE	1	0.0m	0.0m (0)	0.0m (0)	2:00.50	28.70s	29.80s
8	TRUE GRIT	2	0.1m	18.2m (1)	14.0m (4)	2:00.51	28.41s	28.77s
11	LUHRSY	3	8.4m	22.4m (1)	18.4m (3)	2:01.16	28.42s	29.06s
5	KINSAABI	4	11.4m	30.0m (0)	18.2m (2)	2:01.39	27.85s	29.30s
9	SPUDMEISTER	5	17.2m	14.4m (2)	13.0m (3)	2:01.84	28.59s	30.11s
6	SANFORD ASH	6	18.5m	26.4m (1)	13.8m (1)	2:01.94	27.78s	30.15s
10	AXLE ROCKS	7	29.0m	16.2m (0)	17.8m (1)	2:02.76	28.80s	30.63s
3	SPINNER OF YARNS	8	35.3m	11.6m (0)	13.2m (0)	2:03.26	28.79s	31.44s
12	THINGS CHANGE	9	51.0m	24.8m (0)	28.0m (0)	2:04.48	28.90s	31.50s
1	FLYING COPPA	10	51.1m	4.8m (0)	9.2m (0)	2:04.49	28.96s	32.90s
4	IWILL NEVER KNOW	11	57.6m	10.2m (2)	12.4m (2)	2:05.00	28.80s	33.15s
7	ERA	12	57.7m	7.2m (1)	10.0m (1)	2:05.01	28.84s	33.33s

### Finish Position and metres gained









RISE Digital, Harness Racing Australia nor the provider accepts any responsibility for the completeness or accuracy of any of the information contained herein, and makes no representations about its suitability for any particular purpose. Users should make their own judgements about those matters and/or seek independent advice. You assume all risks associated with use of data provided on this page